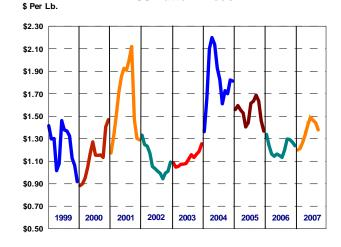
NASS Wtd. Avg. Block/Barrel Cheese Prices \$ Per Lb. \$2.25 \$2.00 \$1.75 \$1.50 \$1.25 \$1.00 1999 2000 2001 2002 2003 2004 2005 2006 2007 \$0.75

NASS Nonfat Dry Milk Prices

\$ Per Lb. \$2.10 \$1.90 \$1.70 \$1.50 \$1.30 \$1.10 \$0.90 2003 2007 2000 2001 2002 2004 2005 2006 1999 \$0.70

NASS Butter Prices

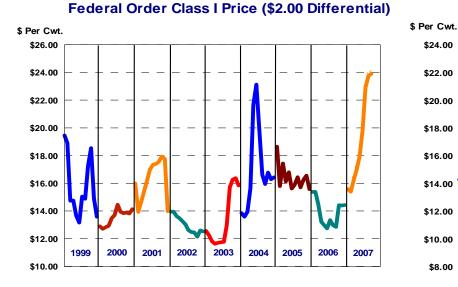


A variety of economic factors affecting the U.S. dairy industry are illustrated by the graphs in this bulletin. These graphs depict monthly data for 15 selected factors from January 1999 through September of this year. A cursory examination of this data indicates a dairy industry environment characterized by a great deal of uncertainty and price volatility over the past eight years. Several of the series depicted in this bulletin have reached record high levels this year.

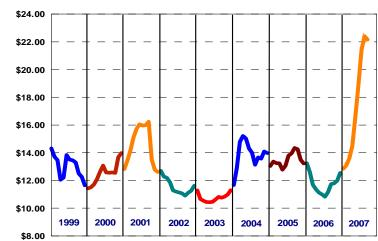
The graphs on this page illustrate three National Agricultural Statistic Service (NASS) commodity price series that have a direct impact on Federal Milk Order (FMO) minimum prices. The six graphs on page two along with the first graph on page three depict FMO prices applicable to dairy farmers and/or regulated milk processors. A variety of factors that directly and indirectly influence the economic environment for milk production and processing are portrayed by the remaining five graphs on page three. 7



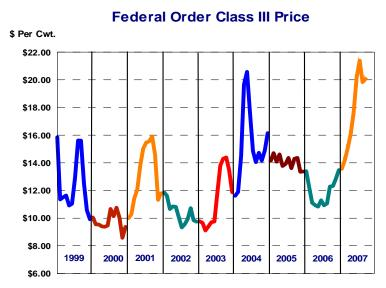
MARKETING SERVICE

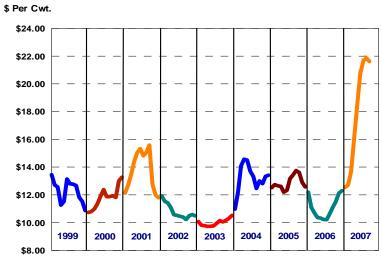


Federal Order Class II Price

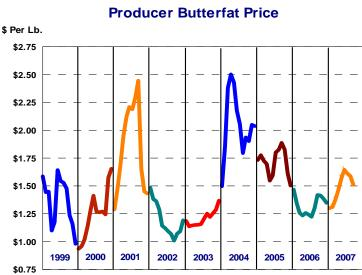


Federal Order Class IV Price

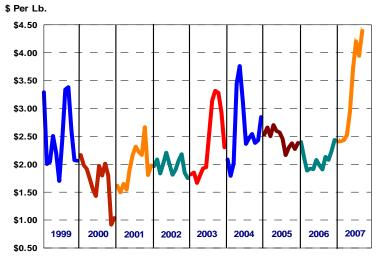


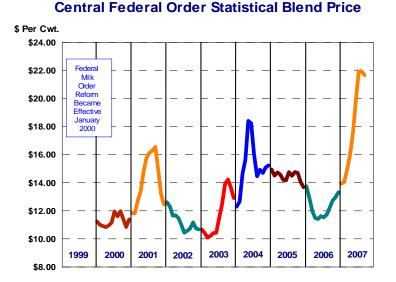


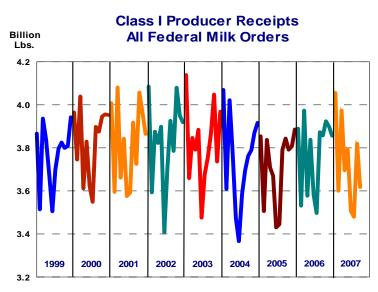




Producer & Handler Protein Price

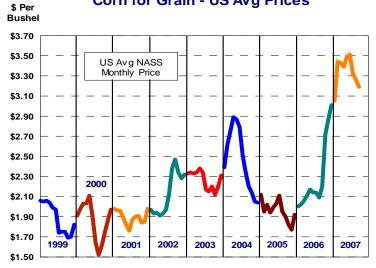




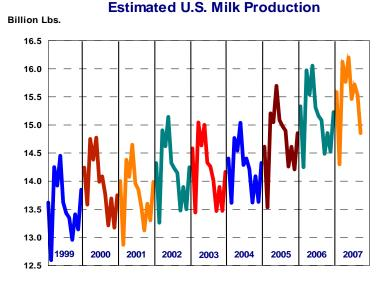


Bushel \$10.00 US Avg NASS \$9.00 Monthly Price \$8.00 \$7.00 \$6.00 1999 2001 2002 2000 \$5.00 2003 2004 2005 2006 2007 \$4.00

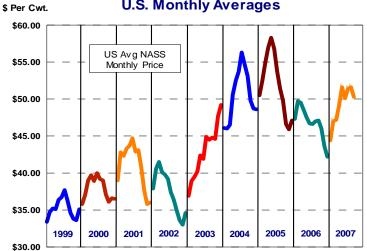
Corn for Grain - US Avg Prices







Beef & Dairy Cow Slaughter Prices U.S. Monthly Averages



Soybeans - US Avg Prices \$ Per

	Statistical Uniform Price		Producer Price Differential		Class I Utilization	
	<u>Sep '07</u>	<u>Aug '07</u>	<u>Sep '07</u>	<u>Aug '07</u>	<u>Sep '07</u>	<u>Aug '07</u>
Northeast	22.99	23.14	2.92	3.31	44.51	43.83
Appalachian	24.00	24.16			70.08	73.27
Florida	25.08	25.24			84.40	86.72
Southeast	23.77	23.87			67.75	70.56
Upper Midwest	20.71	20.61	0.64	0.78	16.43	16.56
Central	21.66	21.93	1.59	2.10	36.99	39.02
Mideast	21.94	22.19	1.87	2.36	40.77	44.63
Pacific Northwest	21.65	21.84	1.58	2.01	31.42	31.50
Southwest	22.43	22.76	2.36	2.93	34.55	44.65
Arizona	22.15	22.22			39.28	41.01

The U.S. Department of Agriculture (USDA) prohibits discrimination in all its programs and activities on the basis of race, color, national origin, age, disability, and where applicable, sex, marital status, familial status, parental status, religion, sexual orientation, genetic information, political beliefs, reprisal, or because all or a part of an individual's income is derived from any public assistance program. (Not all prohibited bases apply to all programs.) Persons with disabilities who require alternative means for communication of program information (Braille, large print, audiotape, etc.) should contact USDA's TARGET Center at (202) 720-2600 (voice and TDD).

To file a complaint of discrimination write to USDA, Director, Office of Civil Rights, 1400 Independence Avenue, S.W., Washington, D.C. 20250-9410 or call (800) 795-3272 (voice) or (202) 720-6382 (TDD). USDA is an equal opportunity provider and employer.



United States Department of Agriculture

FEDERAL MILK MARKET ADMINISTRATOR P.O. BOX 14650 SHAWNEE MISSION, KANSAS 66285-4650

Website: www.fmmacentral.com E-mail: market.administrator@fmmacentral.com Phone: 913-495-9300 FIRST CLASS U.S. POSTAGE PAID SHAWNEE MISSION, KS PERMIT NO. 377

FIRST CLASS